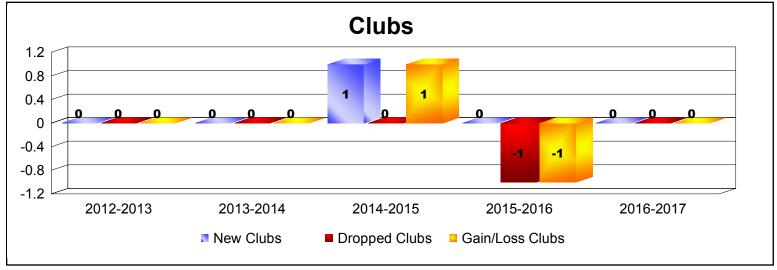
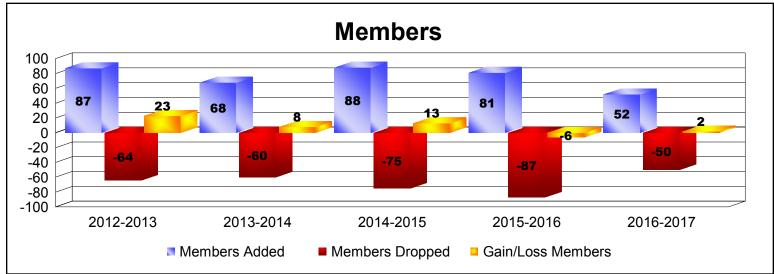
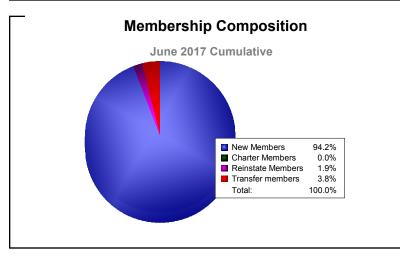
District 111SW

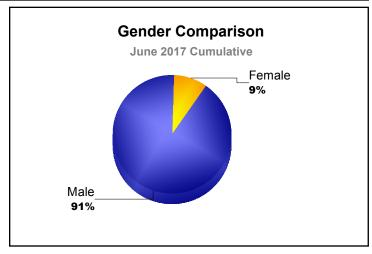
As of June 2017 Cumulative

Year	New Clubs	Dropped Clubs	Gain/ Loss Clubs	New Members	Charter Members	Reinstate Members	Transfer Members	Total Member Added	Total Members Dropped	Gain/ Loss Members
2012-2013	0	0	0	77	0	2	8	87	-64	23
2013-2014	0	0	0	61	0	1	6	68	-60	8
2014-2015	1	0	1	55	30	0	3	88	-75	13
2015-2016	0	-1	-1	66	0	1	14	81	-87	-6
2016-2017	0	0	0	49	0	1	2	52	-50	2
Average	0	0	0	62	6	1	7	75	-67	8









MBR0065 Page 1 of 1 7/21/2017 12:49:45PM